## **Preschool** education statistics Turkey



Number of <b>kindergartens</b>	Number of <b>pre-elementary schools</b>					
TOTAL <b>10,669</b>	TOTAL <b>21,144</b>					
PUBLIC 5,317   50% PRIVATE 5,352   50%	PUBLIC 19,919   94% PRIVATE 1,225   6%					
	All pre-elementaries affilated to the MoNe					
Number of <b>kindergatens</b>	lumber of <b>kindergatens and</b> TOTAL					

31,813

1

Number of <b>kindergatens and</b>	
pre-elementary schools affiliated	
and not affiliated to the MoNe	

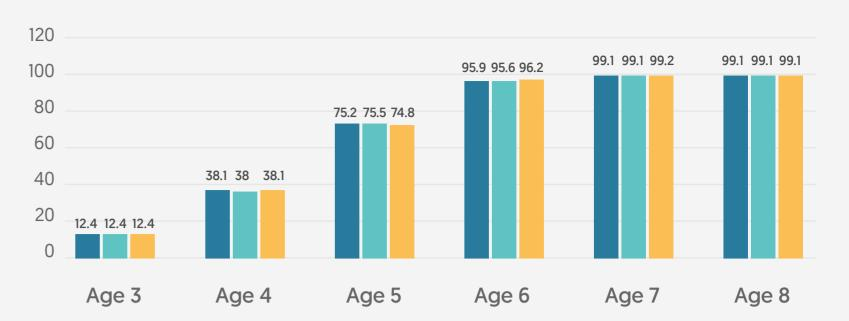


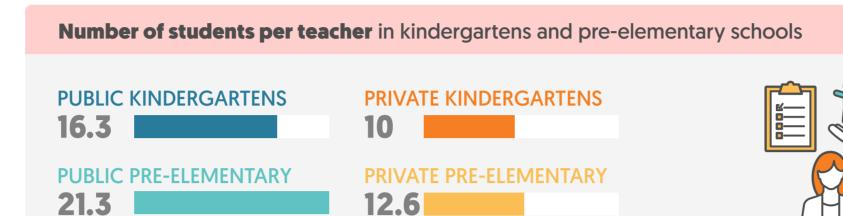
Percentage of children aged between 0-4 and 5-9 in total population

## TOTAL POPULATION

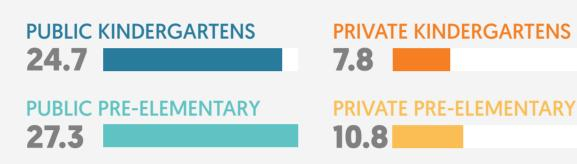
41,433,861	%50.2
41,721,136	%59.8
AGE 0-4	
3,090,417	%3.7
3,254,719	%3.9
AGE 5-9	
3,144,418	%3.8
3,316,621	%4

## **Schooling ratio** by ages (%)





Number of students per classroom in kindergartens and pre-elementary schools

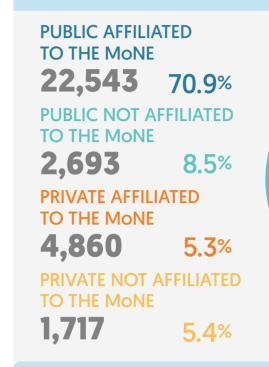


Sex distribution of students in kindergartens and pre-elementary schools



TOTAL **Preschool education institutions** 31,813 affiliated and not affiliated to the MoNe

**TOTAL BOYS GIRLS** 



**Total number of classrooms** TOTAL in preschool education institutions 81,297 affiliated and not affiliated to the MoNe

**PUBLIC AFFILIATED** TO THE MONE 42,626 52.4% PUBLIC NOT AFFILIATED TO THE MONE 7,104 8.7%



<ul> <li>2,693 8.5%</li> <li>PRIVATE AFFILIATED TO THE MONE KINDERGARTENS</li> <li>3,635 11.4%</li> <li>PRIVATE NOT AFFILIATED TO THE MONE KINDERGARTENS</li> <li>1,717 5.7%</li> <li>PUBLIC PRE-ELEMENTARY</li> <li>19.919 62.6%</li> <li>PRIVATE PRE-ELEMENTARY</li> <li>3.9%</li> </ul>	250,000 200,000 150,000 100,000 50,000 0
Numbers of <b>kindergartens</b> affiliated and TOTAL not affiliated to the MoNe <b>10,669</b>	<b>Numbe</b> instituti
PUBLIC AFFILIATED TO THE MONE 2,624 24.6% PUBLIC NOT AFFILIATED TO THE MONE 2,693 25.2% PRIVATE AFFILIATED	PUBLIC / 20.1 PUBLIC I 12.2
TO THE MONE <b>3,635</b> 34.1% PRIVATE NOT AFFILIATED	<b>Numb</b> institut
TO THE MONE         1,717       16.1%	PUBLIC / <b>28.2</b>
Total number of classrooms in kindergartens and pre-elementary schoolsTOTALaffiliated and not affiliated to the MoNe101,198	PUBLIC N 14.6
PUBLIC KINDERGARTENS 19,901 19.7%	
PUBLIC PRE-ELEMENTARY 49,730 49.1%	<b>Sex di</b> institut
PRIVATE KINDERGARTENS 27,066 26.7%	700,000

4,501	4.4%	
	er of teachers in mentary schools	

PUBLIC KINDERGARTENS <b>19,901</b> 19.7%PUBLIC PRE-ELEMENTARY <b>49,730</b> 49.1%	
PRIVATE KINDERGARTENS <b>27,066</b> 26.7%PRIVATE PRE-ELEMENTARY <b>4,501</b> 4.4%	

|--|

00,000 - 50,000 - 00,000 - 50,000 -	51.6%	48.4%	112,205		52%	48%	25,502 23,292	
0			53.5%	46.5%			52.3% 47.7%	$\mathfrak{H}$
k	PUBI (INDERG		PRIV KINDERG	ATE ARTENS	PRE-ELEN	BLIC MENTAR DOLS	PRIVATE PRE-ELEMENTARY SCHOOLS	TOTAL 1,564,813
Number of students per teacher in preschool educationTOTALnstitutions affiliated and not affiliated to the MoNE16.8								
PUBLIC # <b>20.1</b>	AFFILIATE	D TO TH	IE MoNE	PRIV 12		LIATED 1	TO THE MoNE	



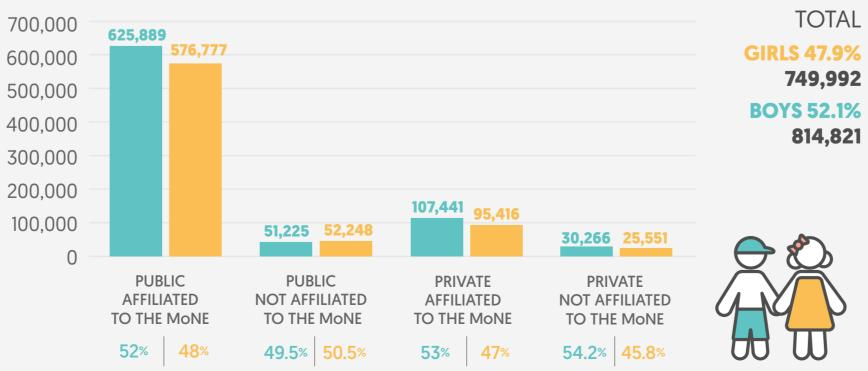




NOT AFFILIATED TO THE MONE 6.9



## listribution of students in preschool education tions affiliated and not affiliated to the MoNe (%)





TOTAL

19.2

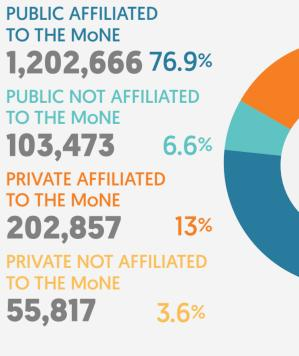
**PRIVATE AFFILIATED TO THE MONE** 23,445 28.8% **PRIVATE NOT AFFILIATED** TO THE MONE 8,122 10%

**Total number of teachers** TOTAL in preschool education institutions 93,302 affiliated and not affiliated to the MoNE PUBLIC AFFILIATED TO THE MONE **59,898** 64.2% PUBLIC NOT AFFILIATED TO THE MoNE 9.1% 8,467 **PRIVATE AFFILIATED** TO THE MONE 17.6% 16,458 **PRIVATE NOT AFFILIATED** TO THE MoNE 8,479 9.1%

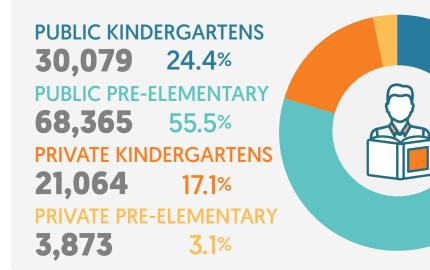
Total number of students in preschool education institutions affiliated and not affiliated to the MoNe

TOTAL 1,564,813

A









MoNE: The Ministry of National Education