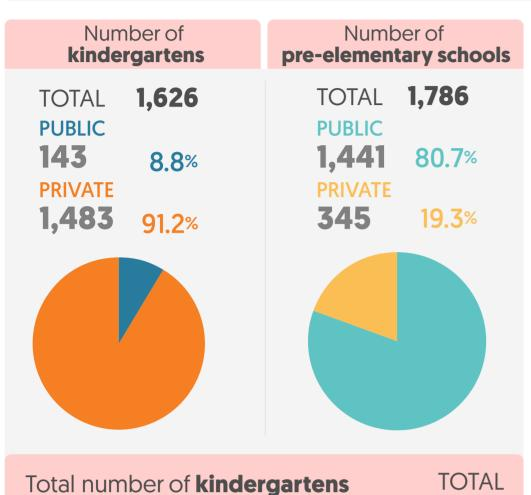
Preschool education statistics **İstanbul** province

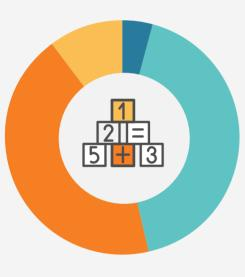






PUBLIC KINDERGARTENS 143 4.2% **PUBLIC PRE-ELEMENTARY** 1,441 42.2% PRIVATE KINDERGARTENS 1,483 PRIVATE PRE-ELEMENTARY 345 10.1%

and pre-elementary schools



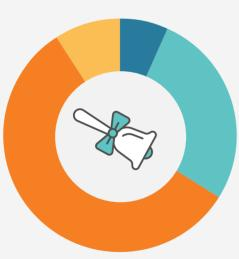
Total number of classrooms in kindergartens and pre-elementary schools

PUBLIC KINDERGARTENS

TOTAL 12,355

3,412

848 6.9% **PUBLIC PRE-ELEMENTARY** 3,334 PRIVATE KINDERGARTENS 7,057 **57.1**% PRIVATE PRE-ELEMENTARY 1,116 9%



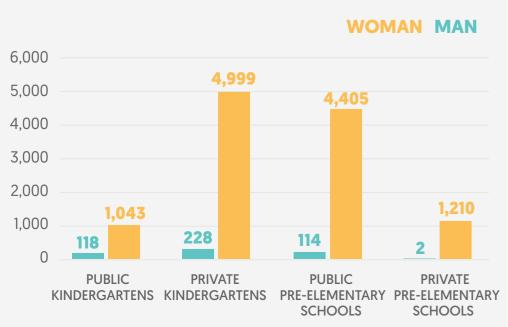
Total number of teachers in kindergartens and pre-elementary schools

TOTAL 12,119

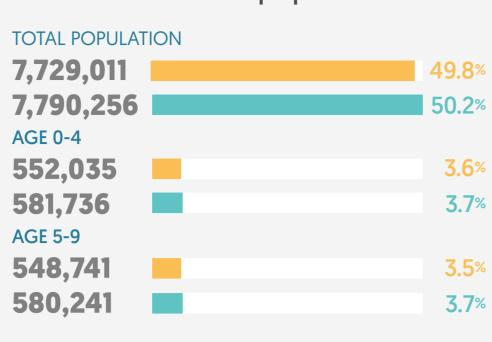
PUBLIC KINDERGARTENS 1,161 9.6% **PUBLIC PRE-ELEMENTARY** 4,519 37.3% PRIVATE KINDERGARTENS 5,227 43.1% PRIVATE PRE-ELEMENTARY 1,212 10%



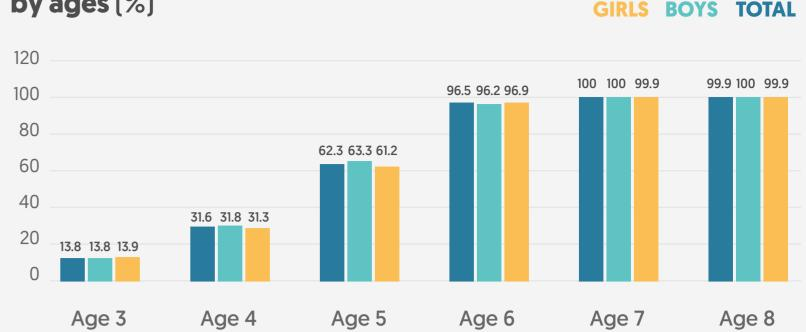
Sex distribution of teachers TOTAL in kindergartens and 12,119 pre-elementary schools



Percentage of children aged between **0-4** and **5-9** in total population



Schooling ratio by ages (%)



Number of students per teacher in kindergartens and pre-elementary schools

PUBLIC KINDERGARTENS PRIVATE KINDERGARTENS 21.4 11.3 PRIVATE PRE-ELEMENTARY **PUBLIC PRE-ELEMENTARY** 24.3 11.2

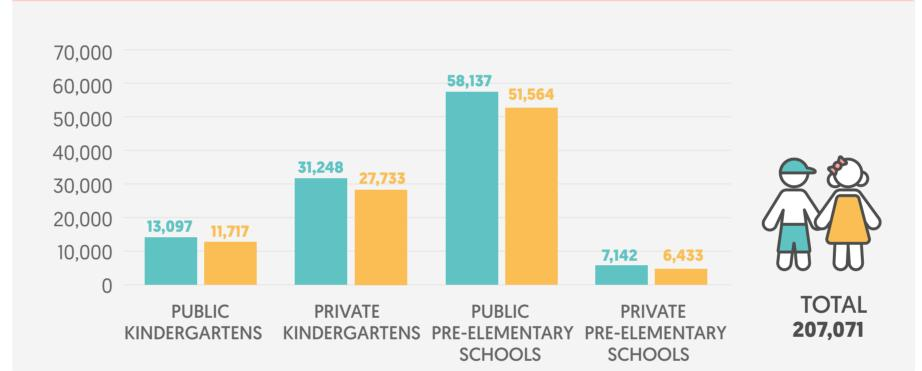


Number of students per classroom in kindergartens and pre-elementary schools

PRIVATE KINDERGARTENS **PUBLIC KINDERGARTENS** 8.4 PRIVATE PRE-ELEMENTARY PUBLIC PRE-ELEMENTARY 32.9 12.2



Sex distribution of students in kindergartens and pre-elementary schools



11.3

6.1

Number of students per teacher in preschool education institutions affiliated and not affiliated to the MoNE

> PRIVATE AFFILIATED TO THE MONE PRIVATE NOT AFFILIATED TO THE MONE



TOTAL

16.4

Number of students per classroom in preschool education institutions affiliated and not affiliated to the MoNE



PUBLIC AFFILIATED TO THE MONE

PUBLIC NOT AFFILIATED TO THE MONE

24.9

12.6

PRIVATE AFFILIATED TO THE MONE 8.8 PRIVATE NOT AFFILIATED TO THE MONE 6.9



TOTAL

112,869

125,136

Sex distribution of students in preschool education institutions affiliated and not affiliated to the MoNe (%)

GIRLS 47.4% 140,000 **BOYS 52.6%** 120,000 100,000 74,729 80,000 66,930 60,000 40,000 20,000 **8,720 8,975** 2,850 2,518 0 **PUBLIC PUBLIC PRIVATE** PRIVATE **AFFILIATED** NOT AFFILIATED **AFFILIATED NOT AFFILIATED** TO THE MONE TO THE MONE TO THE MONE TO THE MONE 52.8% 47.2% 49.3% 50.7% 53.1% 46.9% 53% 47%

Preschool education institutions affiliated and not affiliated to the MoNe

PUBLIC AFFILIATED TO THE MONE 1,564 39.7% **PUBLIC NOT AFFILIATED**

TO THE MONE 373 9.5% **PRIVATE AFFILIATED**

TO THE MONE 1,827 46.4%

PRIVATE NOT AFFILIATED TO THE MONE

173 4.4%

Total number of classrooms in preschool education institutions affiliated and not affiliated to the MoNe

TOTAL 14,464

TOTAL

3,937

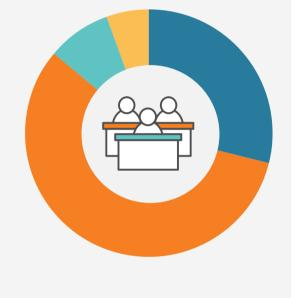
PUBLIC AFFILIATED TO THE MONE 4,189 29%

PUBLIC NOT AFFILIATED TO THE MONE 1,207 8.3%

PRIVATE AFFILIATED TO THE MONE 57.3% 8,294

PRIVATE NOT AFFILIATED TO THE MONE

5.4% 774



Total number of teachers

in preschool education institutions affiliated and not affiliated to the MoNE

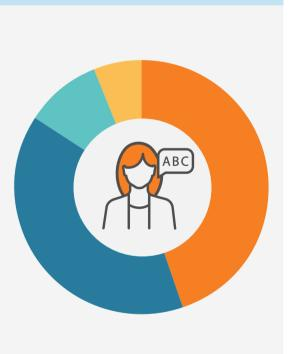
TOTAL 14,478

PUBLIC AFFILIATED TO THE MONE 5,698 39.4%

PUBLIC NOT AFFILIATED TO THE MONE 9.7% 1,400

PRIVATE AFFILIATED TO THE MONE 44.9% 6,506 PRIVATE NOT AFFILIATED

TO THE MONE 874 6%



Total number of students in preschool education institutions affiliated and not affiliated to the MoNe

TOTAL 238,005

PUBLIC AFFILIATED TO THE MONE 141,659 59.5% **PUBLIC NOT AFFILIATED** TO THE MONE 17,695 7.4% PRIVATE AFFILIATED TO THE MONE

73,283 30.8% PRIVATE NOT AFFILIATED

TO THE MONE 2.3% 5,368

